7 riello ups



DATACENTRE





















3:1 10-20 kVA

3:3 10-20 kVA







SmartGrid



Supercaps UPS



Energy



Service

HIGHLIGHTS

- Large power size selection 10, 12, 15, 20 kVA
- Small footprint
- Zero impact source
- Flexibility of use
- Advanced communications

The Multi Sentry series is ideal for protecting data centres and telecommunications systems, IT networks and critical systems in general, where the risks connected with poor energy supply can compromise the continuity of activities and services. The Multi Sentry series is available in 10-12-15-20 kVA models with threephase/single-phase input and single-phase output, and 10-12-15-20 kVA models with three-phase input and output and on-line double conversion technology in accordance with VFI-SS-111 classification (as set out in standard IEC EN 62040-3). Multi Sentry is designed and built using state-of-the-art technology and components. It is controlled by a DSP (Digital Signal Processor)

microprocessor, to provide maximum protection to the powered loads with no impact on downstream systems, and optimised energy savings.

Zero impact source

Multi Sentry solves installation problems in systems where the power supply has limited power available, where the UPS is supported by a generator or where there are compatibility problems with loads that generate harmonic currents; Multi Sentry has a zero impact on its power source, whether this is the mains power supply or a generator:

- input current distortion < 3%
- input power factor 0,99



- power walk-in function that ensures progressive rectifier start up
- start-up delay function, to restart the rectifiers when mains power is restored if there are several UPS in the system.

In addition, Multi Sentry plays a filtering and power factor correction role in the power network upstream of the UPS, as it eliminates harmonic components and reactive power generated by the power utilities.

Installation flexibility

MSM /MST 10,12,15,20 is available in two different cabinet frames:

- 1320mm high housing: batteries to for back up time up to thirty minutes on 20 kVA or Isolation transformer;
- 930 mm high compact version which secure the UPS range features in an extremely reduced size;

The single phase output (MCM/MSM 10, 12, 15, 20 kVA) thanks to Its highly flexible design allows full compatibility with both three-phase and single-phase power supplies, thus eliminating problems in connecting the UPS to the system.

Battery care system

Proper battery care is critical to ensuring correct UPS operation in emergency conditions. The Riello UPS battery care system consists of a series of features and capabilities to optimise battery management and obtain the best performance and operating life possible. Battery recharging: Multi Sentry is suitable for use with hermetically sealed lead-acid (VRLA), AGM and GEL batteries and Open Vent and Nickel Cadmium batteries. Depending on the battery type, different charging methods are available:

- · One-level voltage recharge, typically used for widely available VRLA AGM batteries
- · Two-level voltage recharge according to IU specification
- · Charge blocking system to reduce electrolyte consumption and lengthen the life of VRLA batteries.

Recharge voltage compensation based on temperature in order to prevent excessive battery charges or overheating. Battery tests to diagnose in advance any reduction in performance or problems with the batteries. Deep discharge protection: during extended low-load discharges, the end-of-discharge voltage is increased - as recommended by battery manufacturers to prevent damage or reduced battery performance. Ripple current: recharge ripple current (residual AC component) is one of the main causes of reduced reliability and

battery life. Using a high frequency battery charger, Multi Sentry reduces this value to negligible levels, prolonging battery life and maintaining high performance over a long period of time. Wide voltage range: the rectifier is designed to operate within a wide input voltage range (up to - 40% at half load), reducing the need for battery discharge and thus helping to extend battery life.

Maximum reliability and availability

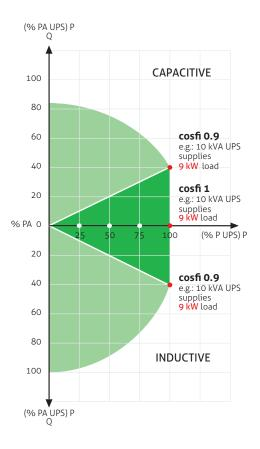
Distributed parallel configuration of up to 8 units per redundant (N+1) or power parallel system. The UPS continue to operate in parallel even if the connection cable is interrupted (Closed Loop).

Operation flexibility

The compact version of the Multi Sentry (MCM/MCT 10, 12, 15, 20 kVA) features embedded auxiliary outlet s for intelligent utilities supply. The "energy share" outlet is driven by relays which are customizable



Multi Sentry Compact (MCM/MCT)



depending on the installation or customer needs, making it more suitable for protecting different critical load. On the MSM/MST Multi Sentry version the same functionality is available as optionally.

Advanced communications

Multi Sentry is equipped with a back-lit graphic display (240x128 pixels) providing UPS information, measurements, operating states and alarms in different languages. It can also display wave forms and voltage/ current forms. A wide range of comunications options are available to ensure global and comprehensive UPS monitoring. Please refer to option table for details.



BATTERY BOX

MODELS

BB 1320 480-T4 / BB 1320 480-T5 BB 1320 480-T2 / AB 1320 480-T5

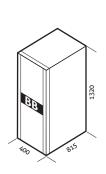
BB 1600 480-S5 / AB 1600 480-S5

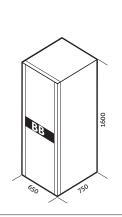
BB 1900 480-V6 / BB 1900 480-V7 BB 1900 480-V8 / BB 1900 480-V9 AB 1900 480-V9

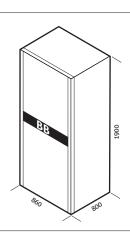
UPS MODELS

MCM/MSM and MCT/MST 10÷20 kVA

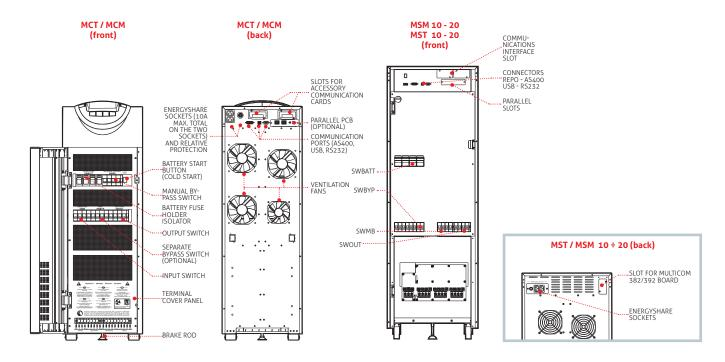








DETAILS



OPTIONS

SOFTWARE

PowerShield³

PowerNetGuard	
ACCESSORIES	
NETMAN 204	
MULTICOM 302	
MULTICOM 352	
MULTICOM 372	
MULTICOM 382	
MULTICOM 401	

MULTI I/O
Interface kit AS400
MULTIPANEL
RTG 100
56K Modem
GSM Modem
MBB 100 A

PRODUCT ACCESSORIES				
Battery temperature sensor				
Powerful battery charger				

Programmable relay board
MULTICOM 392

UPS with internal isolation
transformers (MST/MSM 10÷20)

UPS 220 V IN/OUT
IP rating IP31/IP42
Energyshare sockets

MODELS	MCM/MSM 10 BAT	MCM/MSM 12 BAT	MCM/MSM 15 BAT	MCM/MSM 20 BAT	MCT/MST 10 BAT	MCT/MST 12 BAT	MCT/MST 15 BAT	MCT/MST 20 BAT			
INPUT						l	-				
Nominal voltage	380-400-415 Vac three-phase + N / 220-230-240 Vac single-phase + N										
Nominal frequency		8		50/6	0 Hz						
Frequency tolerance		40 - 72 Hz									
Power factor at full load				0,0	99						
Current distortion	THDI ≤ 3%										
BYPASS						'	,				
Nominal voltage	220-230-240 Vac single-phase + N 380-400-415 Vac three phase + N							+ N			
Number of phases		1				3 + N					
Voltage tolerance (Ph-N)				180 - 264 V	(selectable)						
Nominal frequency				50 or 60 Hz	(selectable)						
Frequency tolerance	±5 (selectable)										
Bypass overload	125% for 60 minutes, 150% for 10 minute										
OUTPUT		,				'					
Nominal power (kVA)	10	12	15	20	10	12	15	20			
Active power (kW)	9	10,8	13,5	18	9	10,8	13,5	18			
Power factor	0,9										
Number of phases	1 3 + N										
Nominal voltage (V)	220-230	220-230-240 Vac single-phase + N (selectable)				380-400-415 Vac three-phase + N (selectable)					
Static variation	± 1%										
Dynamic variation	± 3%										
Crest factor	3 : 1 peak/Irms										
Voltage distortion	≤ 1% with linear load / ≤ 3% with non-linear load										
Frequency				50/6	0 Hz						
Frequency stability during battery operation	0,01%										
BATTERIES		1				1	,				
Туре	VRLA AGM/GEL/NiCd/Li-ion/Supercaps										
Recharge time	6 hours										
INFO FOR INSTALLATION											
Weight without batteries (kg) (MCM/MSM)	80/105	82/110	90/115	95/120	80/105	82/110	90/115	95/120			
Dimensions (WxDxH) (mm)	320 x 840 x 930 (MCM/MCT version) / 440 x 850 x 1320 (MSM/MST version)										
Communications	3 slots for communications interface / USB / RS232										
Operating temperature	0 °C / +40 °C										
Relative humidity	90% non-condensing										
Colour	Dark grey RAL 7016										
Noise level at 1 m [dBA ±2] Smart Active	< 40 dBA										
IP rating	IP20										
Smart Active efficiency	up to 98% up to 99%										
Standards	European Directives: L V 2006/95/CE low voltage Directive EMC 2004/108/CE electromagnetic compatibility Directive Standards: Safety IEC EN 62040-1; EMC IEC EN 62040-2 C2 Classification in accordance with IEC 62040-3 (Voltage Frequency Independent) VFI - SS - 111										
Moving the UPS		castors / transpallet (10 - 20 kVA)									

BAT Also available with internal batteries



